



aerospace climate control electromechanical filtration fluid & gas handling hydraulics pneumatics process control sealing & shielding





## 12CS/50CS Series

Coreless Medium Pressure Filters





ENGINEERING YOUR SUCCESS.

### **12CS/50CS Series** Applications

#### Together we can...

- Preserve the environment. Minimize waste and promote energy efficiency.
- Achieve worldwide filtration solutions. Build global confidence.
- Redefine new limits. Forge ahead with advanced technology.
- Keep contamination under control. Reduce maintenance costs.
- Enhance total system reliability. Focus on customer satisfaction.
- Reach optimum potential. Drill to greater depths.
- ...engineer your success.



Parker engineers have developed an innovative alternative to the age old spin-on style can. This new design provides all of the benefits of high efficiency, long life Ecoglass III filtration, without the environmental impact.

The new environmentally-friendly 12CS and 50CS hydraulic filters feature a reusable bowl and a patented filter element constructed of reinforced polymer end caps, microglass media, and polymer pleat support. The element core is permanently attached as part of the filter bowl. When replaced, the element reduces costs, eliminates hot drain requirements, can be easily incinerated, and is bettersuited for most landfills.

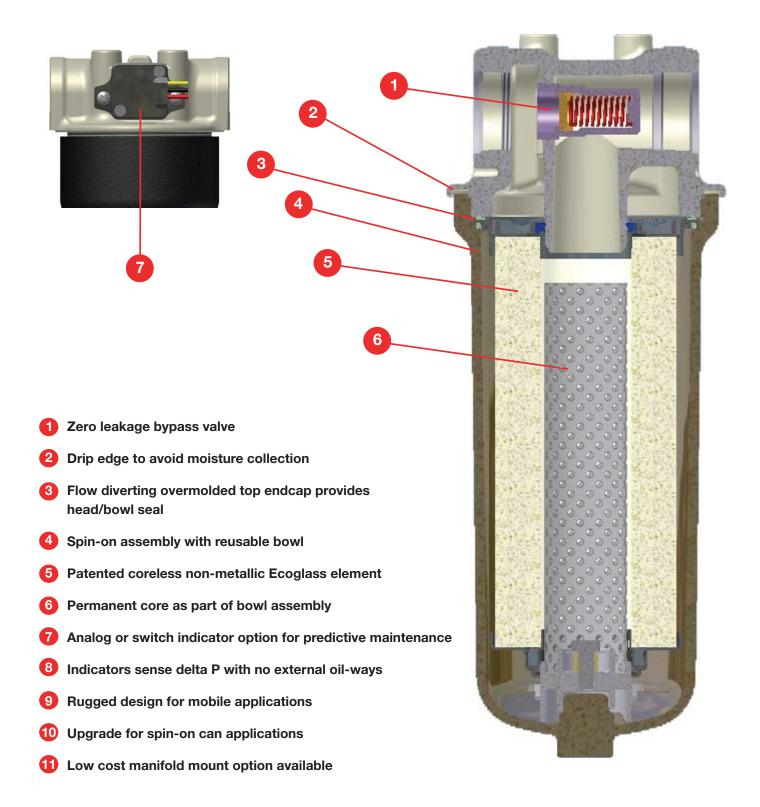
The 500 psi filters are rated up to 50 gpm, with premium Ecoglass III elements as standard offerings. The patented element design also prevents filter operation if the proper element is not in place.

#### **Typical Applications**

- Mobile Ag
- Mobile Construction
- Material Handlers
- Aerial Lifts
- Pilot Lines
- Charge Pump Hydrostatic
  Drives
- Industrial Power Units
- Machine Tools
- Joy Stick Controls



Features

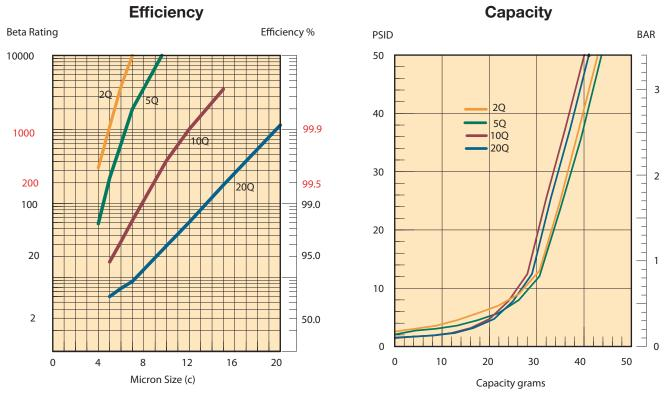


The Smart Alternative to Spin-on Cans!

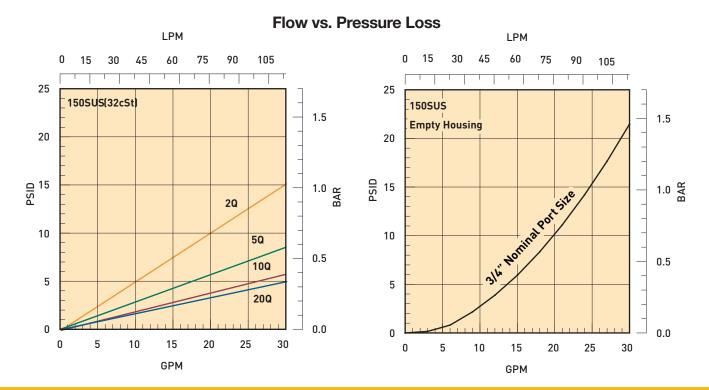


No external oil-ways

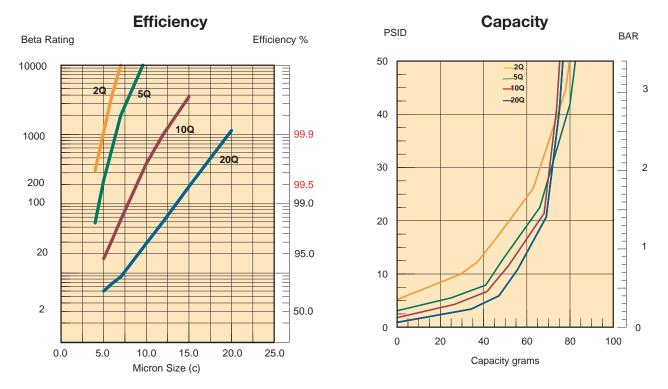
### 12CS Series Performance



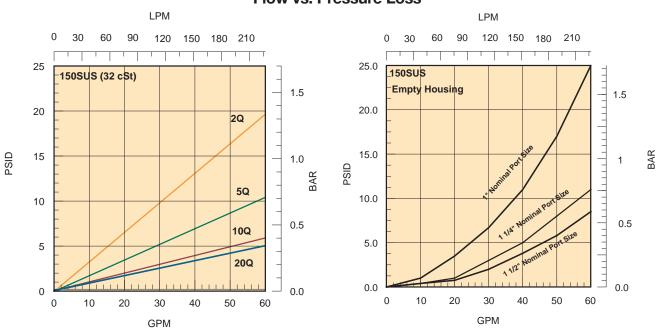
Results typical from Multi-pass tests run per test standard ISO 16889 @ 15 gpm to 50 psid terminal - 10 mg/L BUGL Refer to Appendix on pages 264-265 for relationship to test standard ISO 4572.



### **50CS Series** Performance



Results typical from Multi-pass tests run per test standard ISO 16889 @ 30 gpm to 50 psid terminal - 10 mg/L BUGL. Refer to Appendix on pages 264-265 for relationship to test standard ISO 4572.



Flow vs. Pressure Loss

### **12CS Series** Specifications

#### **Pressure Ratings:**

Maximum Allowable Operating Pressure (MAOP): 500 psi (34.5 bar)

Fatigue: 400 psi (27.6 bar) 1,000,000+ cycles: 0-400 psi

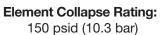
Design Safety Factor: 2.5:1

Operating Temperatures: Nitrile: -40°F to 225°F

PARKER LABEL

(-40°C to 107°C)

Fluorocarbon: -15°F to 225°F (-26°C to 107°C)



OUTLET

117

Materials:

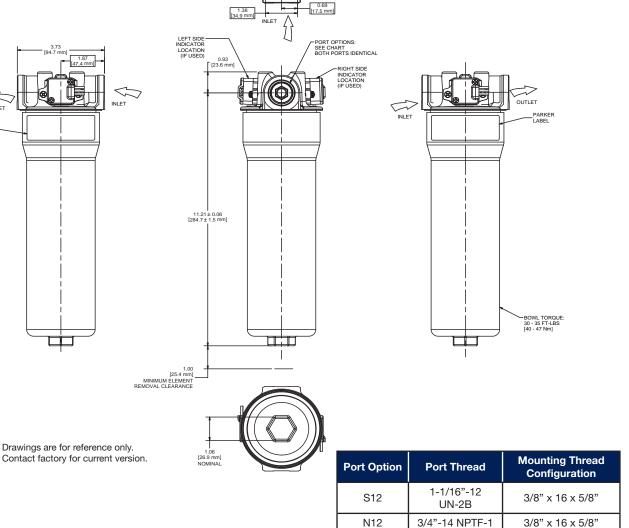
4 MOUNTING HOLES SEE CHART Head: cast aluminum

Bypass valve: nylon with steel spring

Filter element: reinforced polymer end caps, microglass media, and polymer pleat support

Bowl: wrought aluminum

Permanent core: steel



G12

G3/4" BSPP

3/8" x 16 x 5/8"

# **50CS Series**

### Specifications

#### **Pressure Ratings:**

Maximum Allowable Operating Pressure (MAOP): 500 psi (34.5 bar)

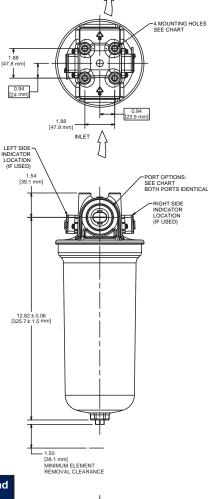
Fatigue: 400 psi (27.6 bar) 1,000,000 cycles: 0-400 psi

Design Safety Factor: 2.5:1

#### **Operating Temperatures:**

Nitrile: -40°F to 225°F (-40°C to 107°C)

Fluorocarbon: -15°F to 225°F (-26°C to 107°C)



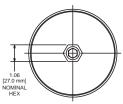
Element Collapse Rating:

150 psid (10.3 bar)

OUTLET /

50CS-1.....6 lbs. (2.7 kg)

Weights (approximate):



#### Materials:

Head: cast aluminum

Bypass valve: nylon with steel spring

Filter element: reinforced polymer end caps, microglass media, and polymer pleat support

Bowl: cast aluminum

Permanent core: steel

41.3 m

O.D

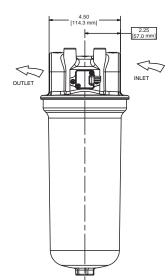
INLET

OUTLET

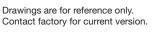
PARKER

BOWL TORQUE -50 - 55 FT-LBS [67.8 - 74.6 Nm]

0.28±0.06 [7.1±1.5 mm] OPTIONAL DRAIN PLUG SAE-4 IAW SAE J514 TORQUE 10 - 12 FT-LBS. [13.6 - 16.3 Nm]



Port Option	Port Thread	Mounting Thread Configuration
S16	1-5/16"-12 UN-2B	3/8" x 16 x 5/8"
S20	1-5/8"-12 UN-2B	3/8" x 16 x 5/8"
S24	1-7/8"-12 UN-2B	3/8" x 16 x 5/8"
N16	1"-11.5 NPT -1	3/8" x 16 x 5/8"
N20	1-1/4"-11.5 NPTF-1	3/8" x 16 x 5/8"
N24	1-1/2"-11.5 NPTF-1	3/8" x 16 x 5/8"
G20	G1-1/4" BSPP	M10 x 1.5 x 16



ĻĻ

### **Element Condition Indicators**

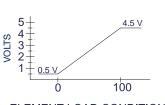
- 1. Electrical Switch
  - Connector: 12" wire leads, 18 Gauge
  - Yellow (NC), black (NO), Red (C)
  - Maximum switching voltage: 30V (DC/AC)
  - Maximum switching current 0.2A
  - Maximum carry current: 0.5A
  - Approvals: CE, IP68
- 2. Analog Sensor
  - Supply voltage: 4.5 to 5.5 VDC
  - Main output current: 1 mA
  - Output voltage: Ratiometric (see graph)
  - Approvals: CE, IP68
  - Connector: 12" wire leads, 18 Gauge Yellow (analog out) Black (OV) Red (supply +5 V)
- 3. Visual Indicator
  - Push to test
  - Battery operated
  - Visual LED



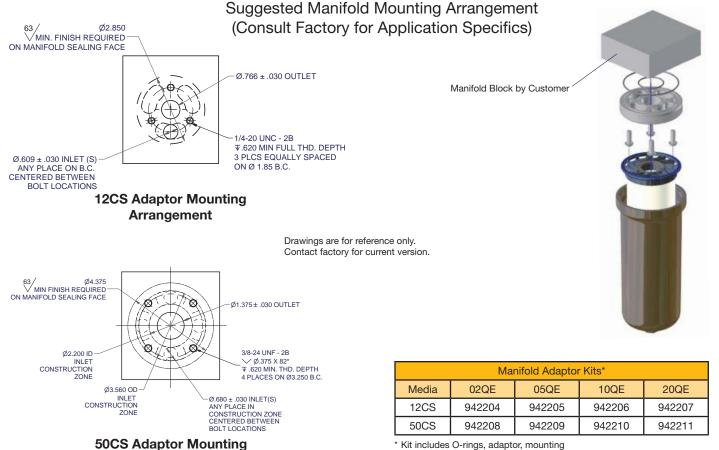


Visual Indicator

Electrical Switch or Analog Sensor



ELEMENT LOAD CONDITION (% LOADED)



Arrangement

Kit includes O-rings, adaptor, mounting screws, element and bowl.

Service Instructions

Filter element should be replaced as indicated by filter indicator or at specified service intervals recommended by the OEM.

Replacement element procedure

- A. Shut down system and release pressure in the filter line.
- B. Loosen bowl and remove rotating counter clockwise.
- C. Remove dirty element from filter head and discard.
- D. Lubricate element seals on clean element and install on filter head element locator.
- E. Install reuseable bowl onto element and filter head. Tighten to specified torque.



		Parts List	
Index	Description	12CS	50CS
1	Head Assembly (50 PSI electrical switch indicator ready)		
	SAE-12	942249	N/A
	3/4" NPT	942250	N/A
	G3/4" BSPP	942251	N/A
	SAE-16	N/A	942259
	SAE-20	N/A	942260
	SAE-24	N/A	942261
	1" NPT	N/A	942262
	1 1/4" NPT	N/A	942263
	1 1/2" NPT	N/A	942264
	G1 1/4" BSPP	N/A	942265
2		Indicator	
	Electrical	941814	941814
	Analog	941802	941802
	Mounting Screws	941944	941944
3	Element (see chart on next page)		
4	Bowl Assembly		
	Single - no drain	N/A	942011
	Single - w/ drain	N/A	942012
	Double - no drain	942220	N/A
5		Drain Plug SAE-4	
	Nitrile	N/A	921088
	Fluorocarbon	N/A	928882
6		Bypass (not shown)	
	50 psid	928981	933424
7	Manifold Adaptor Kit (see drawing on previous page)		
	O-Ring (I.D.)	V92020	V72135
	O-Ring (O.D.)	V92038	V72155
	Manifold Adaptor	941811	941986
	Mounting Screws	975689	942174
	Element	see chart c	on page 85
	Bowl Assembly	see #4	above

### How to Order

Select the desired symbol (in the correct position) to construct a model code. Example:

BOX 1	BOX 2	BOX 3	BOX 4	BOX 5	BOX 6	BOX 7	BOX 8
12CS	2	10QE	В	N	K	512	1

BOX 1: Fi Symbol	Iter Series Description
12CS	20 GPM nominal
50CS	40 GPM nominal

20 GPM nominal	E
40 GPM nominal	V

BOX 2: Ele Symbol	ment Length Description
1	Single (50CS model only)
2	Double (12CS model only

BOX 3: Me Symbol	edia Code Description
02QE	Ecoglass III, 2 micron
05QE	Ecoglass III, 5 micron
10QE	Ecoglass III, 10 micron
20QE	Ecoglass III, 20 micron

BOX 4: Se Symbol	als Description
В	Nitrile (NBR)
V	Fluorocarbon (FKM)

BOX 5: Indicator Symbol Description		
N	None	
M <sup>1</sup>	Visual indicator w/push to test, right	
ML	Visual indicator w/push to test, left	
E1	Electrical w/12" flying leads, right	
EL	Electrical w/12" flying leads, left	
A <sup>1</sup>	Analog w/12" flying leads, right	
AL	Analog w/12" flying leads, left	

BOX 6: Bypass		
Symbol	Pressure Setting	
к	50 PSI (3.5 bar)	

N	512 1
BOX 7: Po	rts
Symbol	Description
	12CS
S12	SAE-12 integral threads
N12	34" NPT integral threads
G12	G¾" BSPP (ISO 228)
	50CS
S16	SAE-16
S20	SAE-20
S24	SAE-24
N16	1"NPT
N20	1¼" NPT
N24	11/2" NPT
G20	G1¼" BSPP (ISO 228)

BOX 8: Op Symbol	tions Description
1	None
4	Drain port on bowl (50CS only)

Please note the bolded options reflect standard options with a reduced lead-time. Consult factory on all other lead-time options.

#### Notes:

1. Consult factory.

Global products as identified are offered worldwide through all Parker locations and utilize a common ordering code.



#### **Replacement Elements (Ecoglass)**

	Filter Model (Nitrile Seals)		Filter Model (Fluorocarbon Seals)	
Media	12CS-2	50CS-1	12CS-2	50CS-1
02QE	940765Q	940816Q	937619Q	940881Q
05QE	940764Q	940817Q	937618Q	940882Q
10QE	940763Q	940818Q	937617Q	940883Q
20QE	940762Q	940819Q	937622Q	940884Q